

Project Name: Part Number: Fixture Type Notes:

LHB1 LED Selectable Linear High Bay Light

APPLICATIONS

The LHB1 series is a basic, low-budget warehouse and highbay lighting fixture. The linear, compact design allows the LHB1 to maintain a stylish and aesthetically pleasing appearance while maintaining durability and saving up to 66% in energy costs compared to conventional light sources. Higher efficiency, Maximum lighting flexibility, and lower costs with high-quality light output and efficiency make this series easy to install and ideal for energy-efficient, low-maintenance lighting in large spaces such as gymnasiums, warehouses, or retail and industrial locations.

Light engines are available in color selectable version, the CCT can be changed to two CCTs (4000K, 5000K). Scalable Lumen Packages from 8,200 to 61,000 Lumens. Prismatic translucent lens is designed to shape the light uniformity and control the glare light.

UL Listing Suitable for Damp locations

ΠΙΜΜΔΒΙ Ε 0-10V dim to 10%











OREDERING INFORMATION

EXAMPLE: LHB1 130 LCS UNV								
Series	Wattage Selectable	CCT Selectable	Finish	Voltage	Lens	Mounting		
LHB1	52W - 8200 lm 78W - 12100 lm 104W - 15200 lm 130W - 18500 lm 82W - 14000 lm 123W - 19500 lm 164W - 25000 lm 205W - 24100 lm 120W - 20000 lm 180W - 28000 lm 240W - 36000 lm 164W - 28000 lm 246W - 38400 lm 328W - 50000 lm 348W - 50000 lm	LCS 4000K 5000K	BLANK White	UNV 120-277V 480 347-480V	BLANK Prismatic Diffuser	BLANK Steel wire rope mount SMK Surface mounting kits CPM Conduit pendant mounting kits		

OPTIONS

Individual Control	Emergency Backup
BLANK = No Motion Sensor	EB8 = 8W Emergency Battery for LHB1 130W 120-277V
MPS = PIR Microwave Motion Sensor	EB16 = 16W Emergency Battery for LHB1 205W 120-277V
(Max. 40ft mounting height)	EB25 = 25W Emergency Battery for LHB1 300W / 400W 120-277V
MPSB = SILVAIR Bluetooth PIR Motion	EB30-480 = 30W Emergency Battery for LHB1 130W/205W/300W 480V
Sensor (Max. 40ft mounting height)	



The LHB1 includes a sensor port that makes it easy to screw on standard PIR and microwave sensors, which can be configured to adjust brightness and hold time, saving additional energy costs.





Plug-and-play PIR / Microwave sensor 12 - 24VDC

Sales@orelighting.com 346-874-7955 Note: Information contained herein is subject to change without notice.

©2024 ORE Lighting INC. All rights reserved

www.orelighting.com



SPECIFICATIONS

CONSTRUCTION

The rugged, one-piece die-cast aluminum housing features a rock-solid quality and performance.

ELECTRICAL

Universal 120-277V or 347-480V input voltage 0-10V dimming standard for a dimming range of 100% to 10%. 6KV surge protection

OPTICS

Prismatic translucent lens is designed to shape the light uniformity and controls the glare light.

LUMEN SELECTABLE

Scalable Lumen Packages from 8,200 to 61,000 Lumens

CCT SELECTABLE

Light engines are available in color selectable version, the CCT can be changed to 40K and 50K

EFFICACY

Up to 171 lumens per watt

LIFESPAN

Estimated 50,000-hour LED lifespan based on IES LM-80 results and TM-21 calculations.

AMBINET TEMPERATURE

Suitable for use in -40°F to 122°F (-40°C to 50°C)

MOUNTING

Steel wire rope mount (default) Surface mount Conduit pendant mount

FINISH

White cost finish

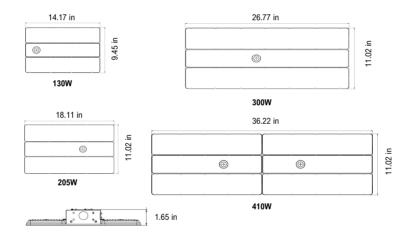
CONTROLS

Optional PIR Sensor or Bluetooth Smart Control Sensor available for further energy-saving


WARRANTY

5 year limited warranty. Comprehensive warranty terms can be located on www.orelighting.com

DIMENSIONS



Product	L	W	Н	Weight
LHB1 130W	14.17	9.45	1.65	3.3 lbs
LHB1 205W	18.11	11.02	1.65	4.4 lbs
LHB1 300W	26.77	11.02	1.65	6.8 lbs
LHB1 410W	36.22	11.02	1.65	9.3 lbs



Houston, Texas Sales@orelighting.com 346-874-7955 Note: Information contained herein is subject to change without notice. ©2024 ORE Lighting INC. All rights reserved www.orelighting.com



PERFORMANCE DATA

			400	<mark>ok</mark> 5000K
PART NUMBER	WATTAGE	EFFICACY	LUMEN:	5
LHB1 130	52W / 78W / 104W / 130W	155 lm/W	8200 lm / 12100 lm / 152	00 lm / 18500 lm
LHB1 205	82W / 123W / 164W / 205W	163 lm/W	14000 lm / 19500 lm / 250	000 lm / 30500 lm
LHB1 300	120W / 180W / 240W / 300W	167 lm/W	20000 lm / 28000 lm / 36	000 lm / 42000 lm
LHB1 410	164W / 246W / 328W / 410W	171 lm/W	28000 lm / 38400 lm / 50	000 lm / 60600 lm

OPTIONS (SOLD SEPARATELY)

EMERGENCY BACK UP BATTERY

YH28A-08WL-180

8W Emergency Battery for LHB1 130W 120-277V



YH36A-16WL-300

16W Emergency Battery for LHB1 205W 120-277V

YH36A-25WL-300

25W Emergency Battery for LHB1 300W / 400W 120-277V



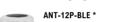
BLD-GM30H-150

30W Emergency Battery for LHB1 130W, 205W 300W, 277-480V



ANT-12

PIR / Microwave Motion Sensor Rated Voltage: 120-277V Detection radius/angle: Max 26ft/360° Mounting height: Max 40ft





Bluetooth + PIR Motion Sensor

Rated Voltage: 120-277V Detection radius/angle: Max 26ft/360° Mounting height: Max 40ft



SMK

Surface Mounting Kits



Conduit pendant mounting Kits

MOUNTING

STEEL WIRE ROPE

SURFACE MOUNTING

CONDUIT PENDANT MOUNT







