

Project Name: Part Number: Fixture Type Notes:

TPL LED Selectable Back Lit Panel Light

APPLICATIONS

The TPL G2 Selectable Backlit Panel Series is designed with innovative backlit technology for even, edge-to-edge illumination that covers the entire surface of the panel. This built-for-all and built-to-last flat panel is available in three sizes and features 3 Selectable Color Temperatures and 3 Lumen Adjustable Levels. Worry less about your lighting needs, and the TPL G2 sets the standard in quality and performance.

New backlit technology features optimal light dispersion and uniform surface brightness. Scalable lumen packages from 2,200 to 6,000 lumens replaces up to 4 units T8 fluorescent.

UL Listing

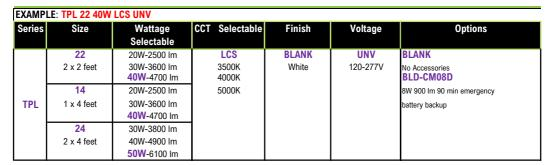
Suitable for Damp locations

Applications

Suitable for commercial, retail and institutional applications including office schools and hospitals.



OREDERING INFORMATION







Selectable Lumens and CCT

 Houston, Texas
 Sales@orelighting.com
 346-874-7955

 Note: Information contained herein is subject to change without notice.
 ©2024 ORE Lighting INC. All rights reserved

www.orelighting.com

1x4FT 40W

2x2FT 40W



2x4FT 50W





SPECIFICATIONS

HOUSING

Low-profile casing clever structural design structural integrity and durability

MOUNTING Surface, recessed, or suspension cable mounting.

ELECTRICAL Standard 50/60Hz operation with 120/277V input. Standard 0-10V dimming.

OPTICS

White frosted diffuser

CCT SELECTABLE

Switch selectable 3500K / 4000K / 5000K; 80+ CRI

DIMENSIONS

LUMENS SELECTABLE

Selectable lumen packages ranging from 2,500 - 6,100 lm

LIFESPAN

LED light engines are rated > 50,000 at 25°C, LM-80

AMBINET TEMPERATURE

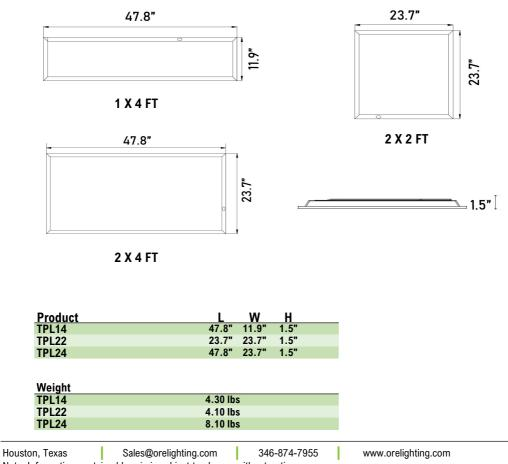
Suitable for use in -4°F to 122°F (-20°C to 50°C)

EFFICACY

> 130 lumens per watt.

WARRANTY

5 year limited warranty. Comprehensive warranty terms can be located on www.orelighting.com



Note: Information contained herein is subject to change without notice. ©2024 ORE Lighting INC. All rights reserved



PERFORMANCE DATA

				3500K	4000K	5000K
PART NUMBER	WATTAGE	EFFICACY	VOLTAGE	LUMENS		
TPL 22	20W / 30W / 40W	133 lm/w 134 lm/w 131 lm/w	120-277V	2500 lm / 3600 lm / 4700 lm		
TPL 14	20W / 30W / 40W	138 lm/w 131 lm/w 130 lm/w	120-277V	2500 lm / 3600 lm / 4700 lm		
TPL 24	30W / 40W / 50W	133 lm/w 130 lm/w 131 lm/w	120-277V	3800 lm / 4900 lm / 6100 lm		

ELECTRICAL LOAD

	Current (A)					
WATTAGE	120V	208V	240V	277V		
20W	0.17	0.10	0.08	0.07		
30W	0.25	0.14	0.13	0.11		
40W	0.33	0.19	0.17	0.14		
50W	0.42	0.24	0.21	0.18		

OPTIONS (SOLD SEPARATELY)

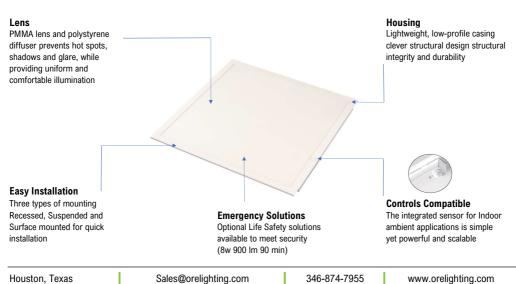


EMERGENCY BACK UP BATTERY

BLD-CM08D 8W Emergency Backup Battery LED Driver



PIR Infrared Motion Sensor Power supply: 12-24VDC, >50mA Detection angle: 360° Mounting height: Max 12ft



 Houston, Texas
 Sales@orelighting.com
 346-874-7955

 Note: Information contained herein is subject to change without notice.
 ©2024 ORE Lighting INC. All rights reserved

Page 3 of 3