

Project Name: Part Number: Fixture Type Notes:

### NPE Tunable Surface Linear Light

#### **FEATURES**

#### **CCT SELECTABLE & CRI**

CCT Selectable 3000K / 3500K / 4000K, CRI > 90

#### **WATTAGE SELECTABLE**

Selectable Watt packages ranging from 20W - 40W

#### AMBINET TEMPERATURE

Suitable for use in 32°F to 104°F (0°C to 40°C)

**NPE Surface Linear Light** 

#### **EFFICACY**

Up to 105 lm/w

#### **HOUSING**

The body is made of extruded aluminium. The standard finish is polyester powder white.



#### MOUNTING

Comes with a 5' suspension cable, a 5' white power cord and a white canopy. Capable of row mounting to create continuous line without additional hardware or accessories

#### **ELECTRICAL**

Standard 120/277V with 50/60Hz, 1-10V dimming.







#### OREDERING INFORMATION

Series	Length	Wattage	CCT	Finish	Voltage	Dimmable
		Selectable	Selectable			
NPE	*2FT 2 feet	20W	SCT	WT	UNV	D
	3FT 3 feet	30W	3000K	White	120 - 277V	1 - 10V dimming
	4FT 4 feet	40W	3500K			
			4000K			
		l		*The	single wattage o	of <b>2FT</b> is only 20W

#### **MOUNTING OPTIONS & ACCESSORIES**

Mounting Accessories	Suspended Kits	EB Driver
<b>DWCA</b> Dry Ceiling Kit (Round / Square)	SPFC01 5' Suspended Power Feed & Cable	EM-H08170
(1 pcs 2"canopy + 1 pcs 4" canopy White/black finish optional)	(1 pcs 5ft power cord + 2 pcs 5ft aircraft cables) <b>SPFC02</b> 12' Suspended Power Feed & Cable	8w Emergency backup battery
FDCA Flat Drop Ceiling Kit	(1 pcs 12ft power cord + 2 pcs 12ft aircraft cables)	EM-H25170
(2 set flat T-grid clips + 1 pcs J-Box + 1 pcs 4" canopy + 1 pcs 2"		25w Emergency backup
canopy. Compatible with 9/16" or 15/16" flat grid)		battery
SDCA 9/16" Slot Drop Ceiling Kit		
(2 set 9/16" slot T-grid clips + 1 pcs J-BOX + 1 pcs 4" canopy +		
1 pcs 2" canopy)		
SMA Surface and Wall Mount Kit		
(Square Plate + Male Quick Connector + Butterfly Drywall Anchor)		

Houston, Texas

Sales@orelighting.com

346-874-7955

www.orelighting.com

Note: Information contained herein is subject to change without notice. ©2023 ORE Lighting INC. All rights reserved

## **ORE** LIGHTING

#### **DIMENSIONS**

#### **NPE 2FT Surface Linear Light**



#### **NPE 3FT Surface Linear Light**






#### **NPE 4FT Surface Linear Light**



47.3"

#### **MOUNTING OPTION**





#### **ELECTRICAL LOAD**



CURRENT (A)				
120V	208V	240V	277V	
0.17	0.10	0.08	0.07	
0.25	0.14	0.13	0.11	
0.33	0.19	0.17	0.14	
	0.17 0.25	120V 208V 0.17 0.10 0.25 0.14	120V         208V         240V           0.17         0.10         0.08           0.25         0.14         0.13	

Houston, Texas

Sales@orelighting.com

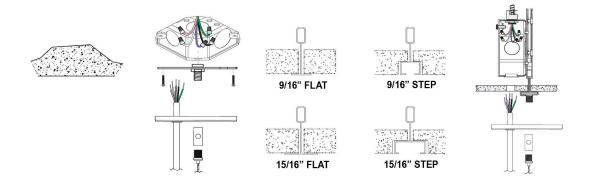
346-874-7955

www.orelighting.com

Note: Information contained herein is subject to change without notice. ©2023 ORE Lighting INC. All rights reserved

# **ORE** LIGHTING

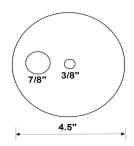
#### **CEILING MOUNT**



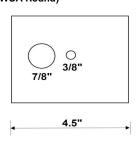
**DAY CEILING / OFF GRID** 

#### **DROP CEILING / ON GRID**

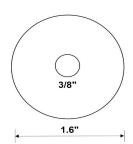
#### **MOUNTING CANOPY SIZE**



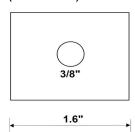
## POWER FEED CANOPY (DWCA Round)



POWER FEED CANOPY (DWCA Square)



## HANG CANOPY (DWCA Round)



HANG CANOPY (DWCA Square)

Houston, Texas

Sales@orelighting.com

346-874-7955

www.orelighting.com

Note: Information contained herein is subject to change without notice. ©2023 ORE Lighting INC. All rights reserved